

TRONIC TOUCH PANEL



Multiuser mode

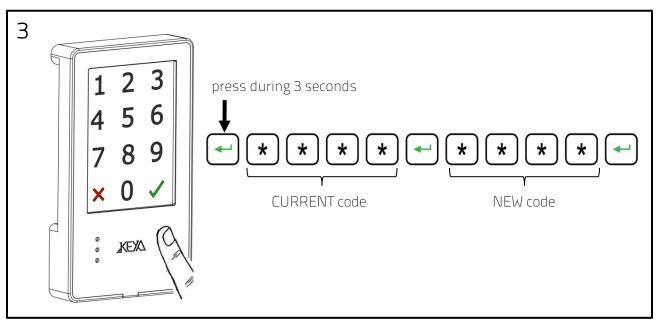
1 2 3 4 5 6 7 8 9 × 0 ✓ * * * * * * * * * * * * * * * * * *	
---	--

Open and close by 4-digit code. The code is erased every time the lock is opened, being available for a new use.

Single User mode

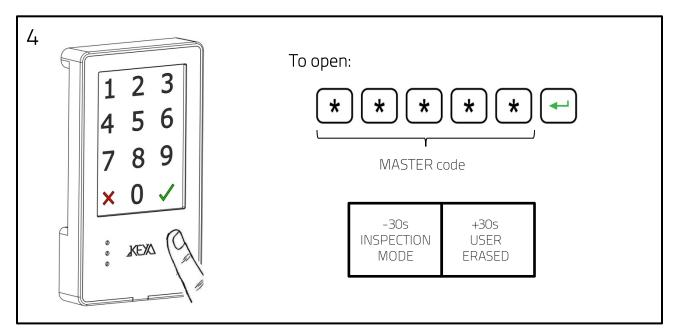
2	To open:
789	To close:
× 0 ✓ · KEXA	The latch closes automatically after 2 seconds. Note: the lock is provided with a metal latch holder that allows to close the door just by pushing it. (slam door system)

Open and close by 4-digit code. The code is set for 1 user only.



Press Enter during 3 seconds. Introduce Current code and press Enter. Introduce New code and press Enter

Open using Master code: Inspection mode / Delete User code



INSPECTION MODE

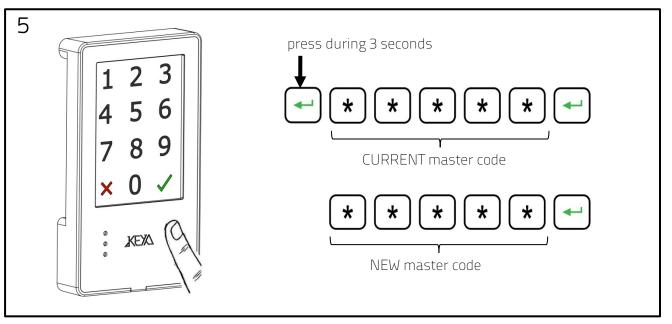
Introduce Master code and press Enter Close the lock by pressing Enter before 30s. The User code is not deleted.

DELETE USER CODE

Introduce Master code and press Enter. After 30s the lock remains opened. The user code has been deleted and a new User code will be required to close the lock again.

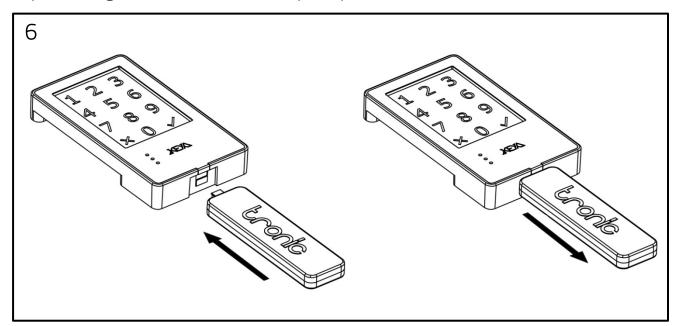
TRONIC TOUCH PANEL

Change the Master Code



Press Enter during 3 seconds. Introduce Current master code and press Enter. Introduce New master code and press Enter

Open using electronic Master key: Inspection mode / Delete User code



INSPECTION MODE Connect the Master key (BLUE) Lock opens Remove electronic key Press enter before 30 seconds User code is not deleted. DELETE USER CODE Connect the Master key (BLUE). Lock opens Remove electronic key After 30 seconds the User code will be deleted . A new User code will be required to close the lock again. AUTOMATIC OPENING TIME:

The lock will open automatically at the programmed time:

- hh : mm
- Mon, Tue, Wed, Thu, Fri, Sat, Sun
- Working days
- Two options: Leave door open
 - Close door again

ACOUSTIC SIGNAL VOLUME:

- High / Low / Off

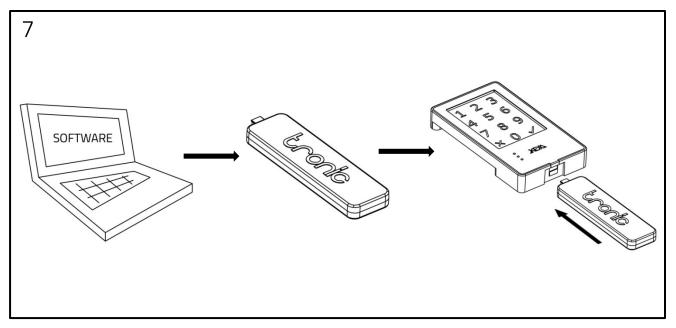
LED INDICATION OF CLOSED POSITION: – On / Off blinking red LED when locker is closed

CODES:

- User / Master

LAST EVENTS BATTERY LEVEL N° OF OPERATIONS

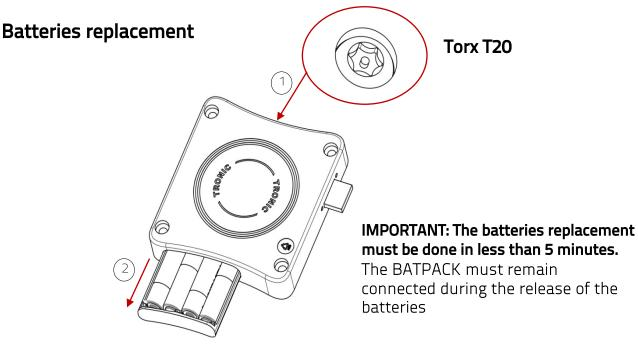
Settings key



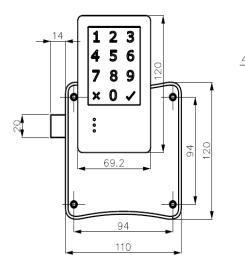
Load settings from the computer to the settings key. Connect settings key to the lock. The settings will be loaded into the lock.

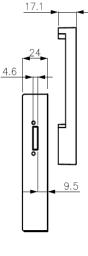
www.keya.cat

TRONIC TOUCH PANEL



Measurements





Technical specifications

Salt spray test	>96h
Working temperature	-5 ° C <>+70 ° C
Latch force	>45Kgf
UV Rays	> 10000h
Vibration	10 - 200 Hz 2g
Life test	> 200000 cycles
Electrostatic discharge	8000 V
Battery life	> 70000 cycles







CE



